

Site Usage

_____ 37,867 Visits

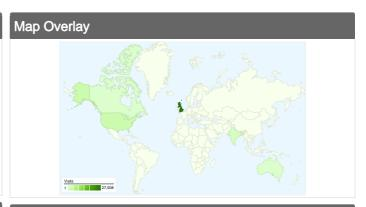
63.04% Bounce Rate

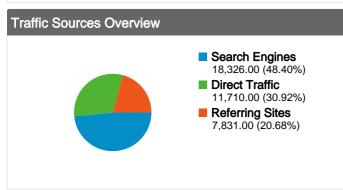
_____ 101,713 Pageviews

What 00:02:21 Avg. Time on Site

2.69 Pages/Visit

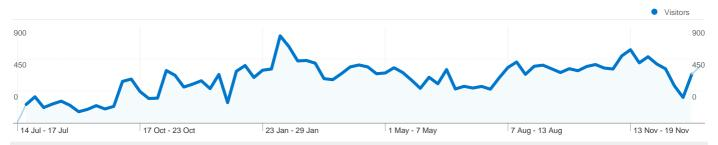
77.02% % New Visits





Content Overview				
Pages	Pageviews	% Pageviews		
/	22,666	22.28%		
/who-are-the-50-jobseekers/	6,170	6.07%		
/how-to-identify-typical-	4,144	4.07%		
/case-studies/	4,004	3.94%		
/introduction/	3,660	3.60%		

Traffic Sources Overview	
	 Search Engines 18,326.00 (48.40%) Direct Traffic 11,710.00 (30.92%) Referring Sites 7,831.00 (20.68%)



29,389 people visited this site



29,389 Absolute Unique Visitors

_____ 101,713 Pageviews

2.69 Average Pageviews

What 00:02:21 Time on Site

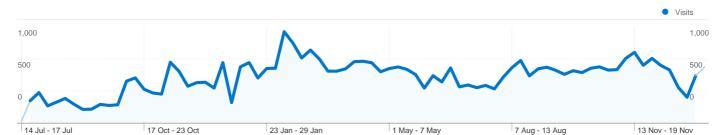
63.04% Bounce Rate

77.02% New Visits

Technical Profile

Browser	Visits	% visits
Internet Explorer	26,375	69.65%
Firefox	5,139	13.57%
Chrome	3,799	10.03%
Safari	2,015	5.32%
Opera	171	0.45%

Traffic Sources Overview



All traffic sources sent a total of 37,867 visits

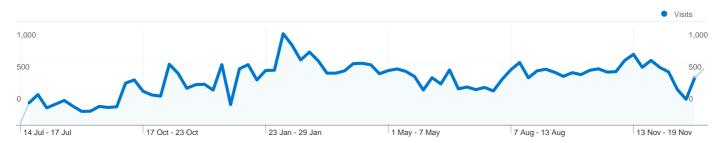


Top Traffic Sources


Sources	Visits	% visits
google (organic)	16,873	44.56%
(direct) ((none))	11,710	30.92%
taen.org.uk (referral)	3,494	9.23%
intralink (referral)	712	1.88%
ctt-news.org (referral)	518	1.37%

Keywords	Visits	% visits
recruitment techniques	506	2.76%
50+ works	402	2.19%
50 plus works	323	1.76%
kinds of training	311	1.70%
developing motivation skills	242	1.32%

Traffic Sources Overview



All traffic sources sent a total of 37,867 visits



Top Traffic Sources

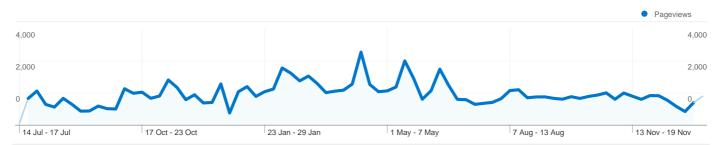
Sources	Visits	% visits
google (organic)	16,873	44.56%
(direct) ((none))	11,710	30.92%
taen.org.uk (referral)	3,494	9.23%
intralink (referral)	712	1.88%
ctt-news.org (referral)	518	1.37%

Keywords	Visits	% visits
recruitment techniques	506	2.76%
50+ works	402	2.19%
50 plus works	323	1.76%
kinds of training	311	1.70%
developing motivation skills	242	1.32%



37,867 visits came from 158 countries/territories

Visits 37,867 % of Site Total: 100.00%	Pages/Visit 2.69 Site Avg: 2.69 (0.00%)	00:02 Site Avg:		% New Visits 77.01% Site Avg: 77.02% (-0.01%	Bounce 63.04 Site Avg 63.04	%
Country/Territory		Visits	Pages/Visit	Avg. Time on Site	% New Visits	Bounce Rate
United Kingdom		27,508	3.10	00:02:50	71.95%	56.64%
United States		3,162	1.47	00:00:45	86.62%	82.38%
India		1,602	1.38	00:00:46	93.70%	84.64%
Australia		685	1.57	00:00:57	94.16%	80.73%
Canada		634	1.66	00:01:14	92.59%	77.13%
Philippines		515	1.52	00:01:36	95.73%	79.22%
(not set)		201	1.74	00:01:16	91.04%	75.12%
Malaysia		194	1.27	00:00:44	93.30%	88.14%
Ireland		173	1.68	00:00:58	97.11%	76.88%
Pakistan		173	1.48	00:00:25	94.22%	82.08%
						1 - 10 of 158



Pages on this site were viewed a total of 101,713 times

_____ 101,713 Pageviews

76,729 Unique Views

63.04% Bounce Rate

Top Content

Pages	Pageviews	% Pageviews
/	22,666	22.28%
/who-are-the-50-jobseekers/	6,170	6.07%
/how-to-identify-typical-barriers/	4,144	4.07%
/case-studies/	4,004	3.94%
/introduction/	3,660	3.60%